# **ENFIS UNO Plus Light Engine**

Rich mono spot source and colour/CCT changing with 36 high-power LEDs

#### **Features & Benefits**

Two Formats Plug & Play

Just plug in and go straight from the box!

Luminaire integration kit

Array on connectorized PCB with mounting holes.
Separately housed driver

module
Superior colour mixing with dense packaging and interleaving of colours

4.3 Billion colours

Rich colours and wide dynamic range 4 x 256 step dimming

**Small Size** 

Ideal for moving spot lights Ideal for colour/CCTchangeable drop in replacement spot source

Full colour/colour temperature control and monitoring (optional)

50W: High power useable light from a 1cm<sup>2</sup> array

DMX512 compatible

Smart thermal protection system

Life-long 100% Lumen maintenance (optional)

System 3-year warranty



ENFIS LIMITED
Technium 2, Kings Road,
Swansea Waterfront,
Swansea, SA18PJ, UK
Tel +44 (0)1792 485660
Fax +44 (0)1792 485537
www.enfis.com
info@enfis.com

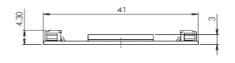


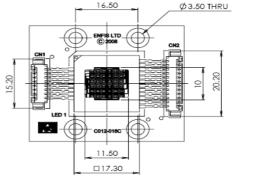
# **ENFIS UNO Plus Light Engine**

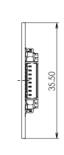
### **Technical Specification**

### **Electro-Optical Characteristics**

	•			
Colour	Peak Wavelength (nm)	Typ. Light Output (mW)	Typ. Light Output (lm)	Array Electrical Power (W)
Violet	405	6550	ı	50
Blue	465	6900	420	50
Green	520	2800	1250	50
Amber	595	1950	900	50
Red	630	5000	900	50
NIR	870	5000	-	50
Neutral White	3900-4600K	-	1400	50
RGBA	R G B A	1350 850 1800 570	250 350 100 270	50 (12.5W/ Channel)
RGBW	R G B W	1350 850 1800	250 350 100 350	50 (12.5W/ Channel)
Hi-Cri	R/A G B W	1000 850 1800 -	260 350 100 350	50 (12.5W/ Channel)
Please contact Enfis Ltd for further information				







## Electronics: Technical Specification

Operating temperature Storage temperature Typical Driver Efficiency Input To Driver

Input To Driver
Input voltage

-10°C to +45°C -20°C to +85°C

>90%

48V DC <3A

The results above are based upon a thermal management system with <0.1C/W thermal resistance Ambient temperature =  $25^{\circ}$ C

#### **LED Driver PCB**

Efficient LED driver based on switch mode technology Temperature monitoring and control USB/Serial PC interface

#### Connectivity

TTL interface with USB convertor (USB connector head provided)

#### Thermal Management

The output with the integration kit will be depending on the efficiency of user's thermal management system

#### Handling LED Array

Contact with the encapsulation on the surface of the LED array must be avoided to prevent damage. Do not apply pressure to the encapsulation or allow it to come into contact with sharp objects. During operation the encapsulation will be hot and contact should be avoided.

#### Static Electricity

Care must be taken when handling, these products are sensitive to static electricity. Observe static handling precautions.



#### Cleaning

Avoid touching the LED array surface. To clean—BLOW surface with either dry air or nitrogen gas

#### **Eye Safety Precautions**

The light output of the products may cause injuries to human eyes in circumstances where the products are viewed directly with unshielded eyes for more than a few seconds.

Please refer to IEC 60825-1:2001 for further information



